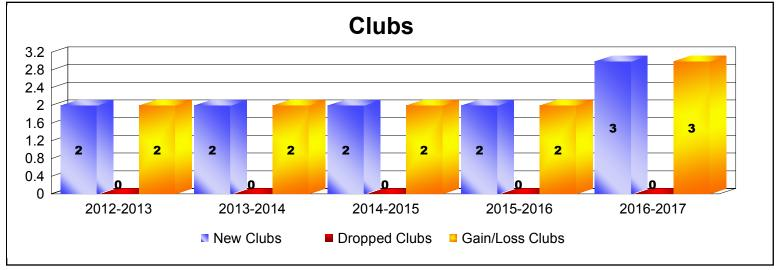
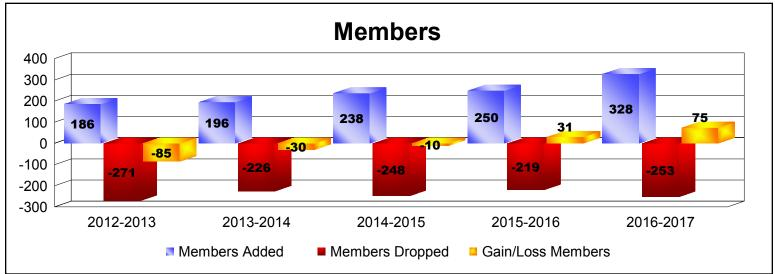
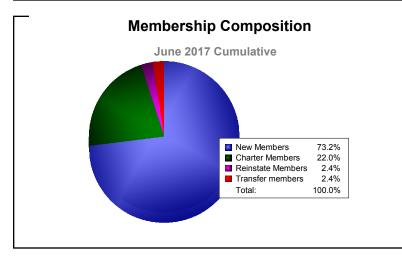
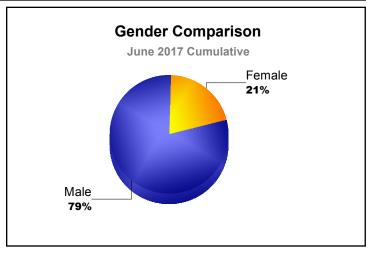
District 108IB1 As of June 2017 Cumulative

Year	New Clubs	Dropped Clubs	Gain/ Loss Clubs	New Members	Charter Members	Reinstate Members	Transfer Members	Total Member Added	Total Members Dropped	Gain/ Loss Members
2012-2013	2	0	2	126	45	9	6	186	-271	-85
2013-2014	2	0	2	131	42	2	21	196	-226	-30
2014-2015	2	0	2	160	45	1	32	238	-248	-10
2015-2016	2	0	2	176	64	3	7	250	-219	31
2016-2017	3	0	3	240	72	8	8	328	-253	75
Average	2	0	2	167	54	5	15	240	-243	-4









MBR0065 Page 1 of 1 7/21/2017 12:49:33PM